

MPPC® modules



C13367 series

Optical measurement modules for low-level light detection, flexible cable type, analog output

The C13367 series are optical measurement modules that can detect low-level light. It has a built-in MPPC with a flexible cable. These modules consist of an MPPC, an amplifier, a high-voltage power supply circuit, and a temperature compensation circuit. The photosensitive area is available in three sizes: 1.3×1.3 mm, 3×3 mm, 6×6 mm. The signal output is analog. The modules operate just by connecting them to an external power supply (±5 V).

Features

- Equipped with an MPPC with a flexible cable (for precision measurement)
 The flexible cable makes it easy to arrange the MPPC.
- **→** High sensitivity in the short wavelength range
- **■** Low noise equivalent power
- **■** Built-in temperature compensation circuit
- Compact and lightweight
- Analog output

Applications

- **■** Flow cytometry
- **▶** Low-level light measurement
- **➡** Fluorescence measurement
- **■** Analytical instruments

- Structure

Parameter	Symbol	C13367-1350EA	C13367-3050EA	C13367-6050EA	Unit		
Effective photosensitive area	-	1.3 × 1.3	3 × 3	6 × 6	mm		
Pixel pitch	-	50					
Number of pixels	-	667	3600	14400	-		

Absolute maximum ratings

Parameter	Symbol	Condition	Values	Unit
Supply voltage	Vs		±6	V
Operating temperature	Topr	No dew condensation*1	-20 to +60	°C
Storage temperature	Tstg	No dew condensation*1	-20 to +80	°C

^{*1:} When there is a temperature difference between a product and the surrounding area in high humidity environment, dew condensation may occur on the product surface. Dew condensation on the product may cause deteration in characteristics and reliability.

= Electrical and optical characteristics (Ta=25 °C, $\lambda = \lambda p$, Vs=±5 V, unless otherwise noted)

Parameter	Symbol	Condition	C13367-1350EA			C13367-3050EA			C13367-6050EA			Unit
			Min.	Тур.	Max.	Min.	Тур.	Max.	Min.	Тур.	Max.	Unit
Spectral response range	λ		3	20 to 90	00	32	20 to 90	00	32	20 to 90	00	nm
Peak sensitivity wavelength	λр		-	500	-	-	500	-	-	500	-	nm
Temperature stability of output voltage	-	Ta=25 ± 10 °C	-	-	±5	-	-	±5	-	-	±5	%
Photoelectric sensitivity	-		0.7×10^{9}	1.0×10^{9}	1.3×10^{9}	0.7×10^{9}	1.0×10^{9}	1.3×10^{9}	0.7×10^{9}	1.0×10^{9}	1.3×10^{9}	V/W
Cutoff High band	fc	-3 dB, sine wave	3.5	5	-	3.5	5	-	2.5	3.5	-	MHz
frequency Low band			DC		DC		DC		-			
Noise equivalent power	NEP	Dark state	-	0.5	1.0	-	1.2	2.0	-	2.3	4.6	fW/Hz ^{1/2}
Minimum detection limit	-	Dark state	-	1	2	-	2.7	4.5	-	4.3	8.6	pW rms
Maximum output voltage	-		-	4.7	-	-	4.7	-	-	4.7	-	V

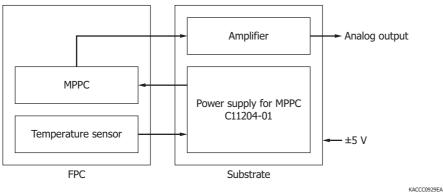
Note: Exceeding the absolute maximum ratings even momentarily may cause a drop in product quality. Always be sure to use the product within the absolute maximum ratings.

Electrical characteristics

Parameter	Symbol	Condition	Min	Тур	Max	Unit
Supply voltage*	+Vs		+4.75	+4.75 +5 +5.25		V
	-Vs		-4.75	-5	-5.25	V
Current consumption	To	+Vs	-	+50	+250	m A
	lc	-Vs	-	-20	-40	mA mA

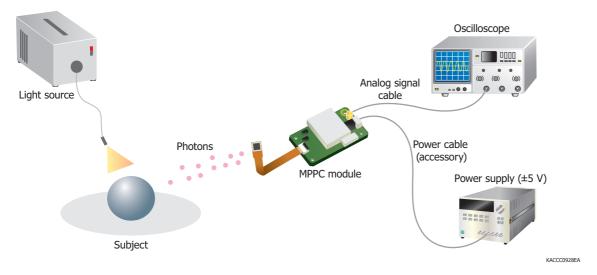
 $^{^{\}ast}$ A power supply with 300 mA or higher output must be used.

Block diagram

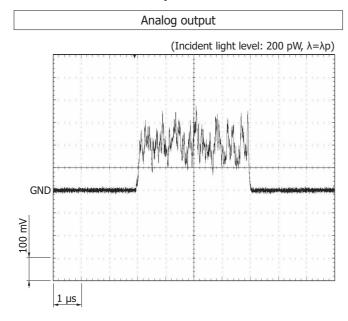


- Connection example

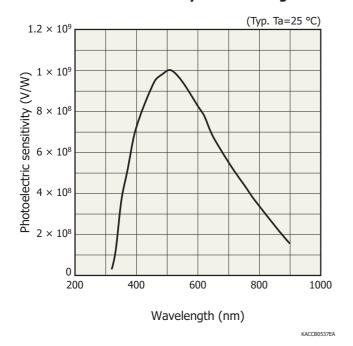
Using the supplied power cable, connect the MPPC module to a power supply. You can observe the MPPC module's output waveform by connecting the module to an oscilloscope.



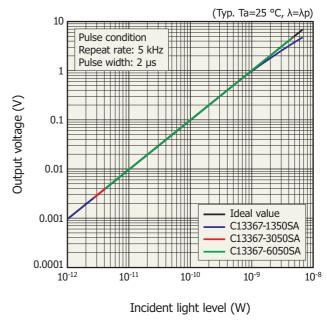
- Measurement example



- Photoelectric sensitivity vs. wavelength

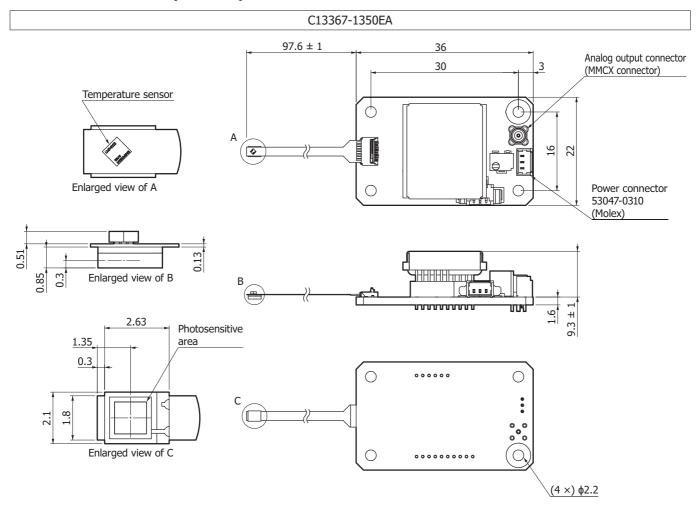


Linearity



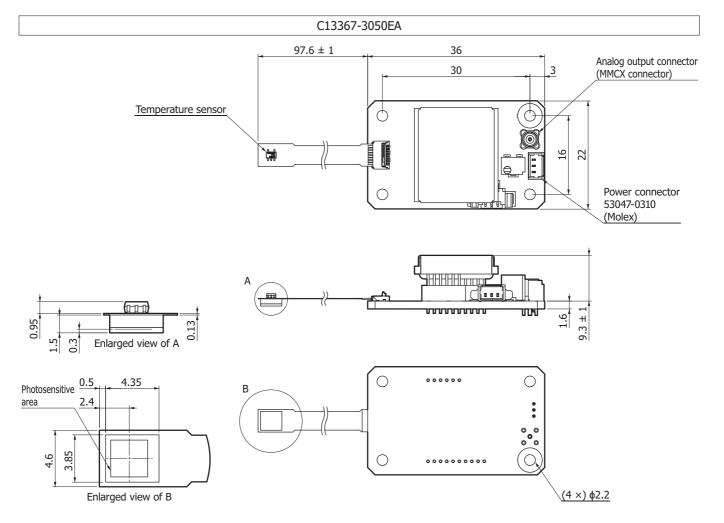
KACCB0549EA

Dimensional outlines (unit: mm)



Tolerance unless otherwise noted: ±0.3

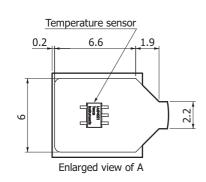
KACCA0422EB

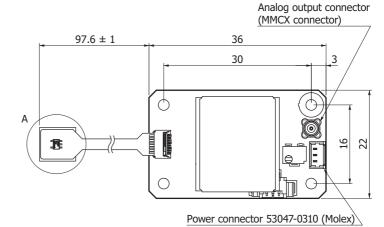


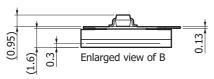
Tolerance unless otherwise noted: ±0.3

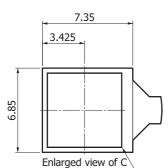
KACCA0423EB

C13367-6050EA

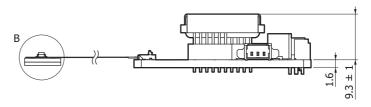


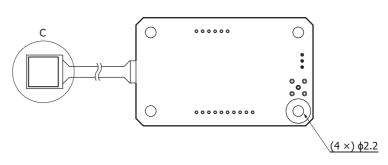






Photosensitive area





Tolerance unless otherwise noted: ±0.3

KACCA0424EB

Accessories

- · Power cable
- · Instruction manual

- Related products

MPPC module C13365 series

The C13365 series are optical measurement modules with an MPPC that can detect lowlevel light. These modules consist of an MPPC, an amplifier, a high-voltage power supply circuit, and a temperature compensation circuit. The signal output is analog.

The MPPC of the C13367 series has a flexible cable, but that of the C13365 series is mounted on the circuit board.



Related information

www.hamamatsu.com/sp/ssd/doc_en.html

- Precautions
- · Disclaimer

MPPC is a registered trademark of Hamamatsu Photonics K.K. Information described in this material is current as of March 2020.

Product specifications are subject to change without prior notice due to improvements or other reasons. This document has been carefully prepared and the information contained is believed to be accurate. In rare cases, however, there may be inaccuracies such as text errors. Before using these products, always contact us for the delivery specification sheet to check the latest specifications.

The product warranty is valid for one year after delivery and is limited to product repair or replacement for defects discovered and reported to us within that one year period. However, even if within the warranty period we accept absolutely no liability for any loss caused by natural disasters or improper product use. Copying or reprinting the contents described in this material in whole or in part is prohibited without our prior permission.

AMAMATSU

www.hamamatsu.com

HAMAMATSU PHOTONICS K.K., Solid State Division

HAMAMAISO PHOTONICS K.K., Solid State Division

1126-1 Ichino-cho, Higashi-ku, Hamamatsu City, 435-8558 Japan, Telephone: (81)53-434-3311, Fax: (81)53-434-5184

U.S.A.: Hamamatsu Corporation: 360 Footbill Road, Bridgewater, N.J. 08807, U.S.A., Telephone: (1)908-231-960, Fax: (1)908-231-1218, E-mail: usa@hamamatsu.com

Germany: Hamamatsu Photonics Deutschland GmbH: Arzbergerstr. 10, D-82211 Herrsching am Ammersee, Germany, Telephone: (49)8152-375-0, Fax: (49)8152-265-8, E-mail: info@hamamatsu.de

France: Hamamatsu Photonics France S.A.R.L.: 19, Rue du Saule Trapu, Parc du Moulin de Massy, 91882 Massy Cedex, France, Telephone: (33)1 69 53 71 00, Fax: (33)1 69 53 71 10, E-mail: info@hamamatsu.fr

United Kingdom: Hamamatsu Photonics Norden AB: Torshamnsgatan 35 16440 Kista, Sweden, Telephone: (46)8-509 031 00, Fax: (46)8-509 031 10, E-mail: info@hamamatsu.se

Italy: Hamamatsu Photonics Italia S.f.L.: Strada della Moia, 1 int. 6, 20020 Arese (Milano), Italy, Telephone: (39)02-93 S8 17 31, Fax: (39)02-93 S8 17 41, E-mail: info@hamamatsu.it

China: Hamamatsu Photonics (China) Co., Ltd.: B1201, Jiaming Center, No.27 Dongsanhuan Bellu, Chaoyang District, 100020 Beijing, P.R.China, Telephone: (86)10-6586-6006, Fax: (86)10-6586-690081, E-mail: info@hamamatsu.com.tw