

The C11202 series is a photon counting module that can detect low-level light. It consists of a thermoelectric cooled single photon avalanche diode (SPAD), an amplifier, a comparator, a SPAD bias circuit, and a temperature controller. The photosensitive area is available in two sizes of  $\phi$ 50 µm and  $\phi$ 100 µm, and such small photosensitive areas offer a low dark count. Modules operate by simply connecting to an external power supply (±5 V).

### Features

#### Applications

- High sensitivity in the short wavelength range
- Low dark count

### Low afterpulse

- Low-light-level measurement
- Particle diameter measurement
- Fluorescence measurement
- Analytical instrument

### Structure

Parameter	Symbol	C11202-050	C11202-100	Unit	
Internal photodetector	-	SPAD			
Photoseinsitive area size	-	φ50	φ100	μm	

### - Absolute maximum ratings

Parameter	Symbol	Condition	C11202-050	C11202-100	Unit
Supply voltage	Vs		±	V	
Operating temperature	Topr	No condensation <sup>*1</sup>	-10 to	°C	
Storage temperature	Tstg	No condensation <sup>*1</sup>	-20 to	°C	

\*1: When there is a temperature difference between a product and the surrounding area in high humidity environments, dew condensation may occur on the product surface. Dew condensation on the product may cause deterioration in characteristics and reliability.

Note: Exceeding the absolute maximum ratings even momentarily may cause a drop in product quality. Always be sure to use the product within the absolute maximum ratings.

### Electrical and optical characteristics (Typ. Ta=25 °C, λ=λp, Vs=±5 V, unless otherwise noted)

Parameter	Symbol	Condition	C11202-050		C11202-100		Unit			
Parameter			Symbol	Min.	Тур.	Max.	Min.	Тур.	Max.	Unit
Spectral response range		λ		3	320 to 900 320 to 900		0	nm		
Peak sensitivity wavelength		λр		-	450	-	-	450	-	nm
Chip temperature (setting temperature)*2 *3		Tchip		-	-20	-	-	-20	-	°C
Photon detection efficiency		PDE		60	70	-	60	70	-	%
Dark count		-		-	7	25	-	30	100	cps
Afterpulse probability		-	100 ns to 500 ns	-	0.1	-	-	0.1	-	%
Comparator output		-		TTL compatible TTL compatible		ible	-			
Maximum count rate		-		-	30	-	-	20	-	Mcps
Current Positive powe	r supply	Ic	Vs=+5 V	-	+200	+1000	-	+200	+1000	m۸
consumption Negative powe	er supply	, <u>1</u> C	Vs=-5 V	-	-20	-40	-	-20	-40	mA

\*2: When the chip temperature strays from the setting temperature by 5 °C, cooling automatically stops, and signals are no longer output. \*3: The setting temperature cannot be changed.

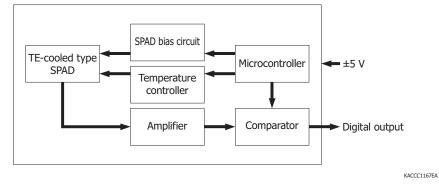
# **SPAD** modules

### Recommended operating conditions

	Parameter	Symbol	Min.	Тур.	Max.	Unit
Supply	Positive power supply	Vc	+4.75	+5	+5.25	V
voltage*4	Negative power supply	V 3	-4.75	-5	-5.25	V

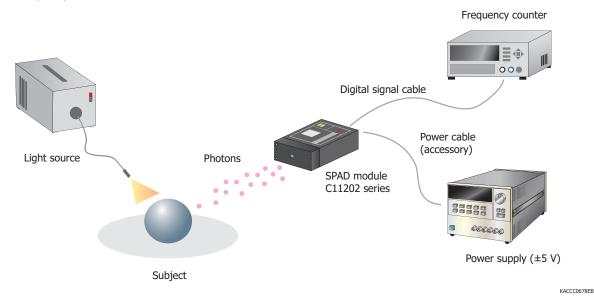
\*4: A power supply with 1.5 A or higher output must be used.

## Block diagram



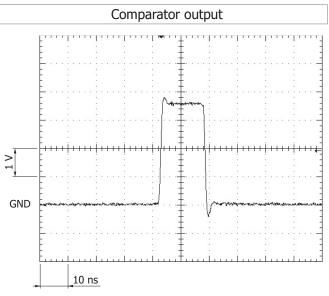
### Connection example

Using the supplied power cable, connect the SPAD module to a power supply. You can count output pulses by connecting the SPAD module to a frequency counter.

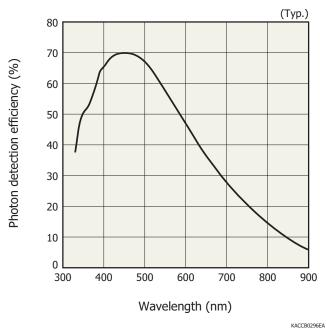




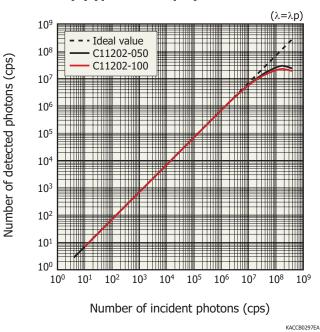




Photon detection efficiency vs. wavelength

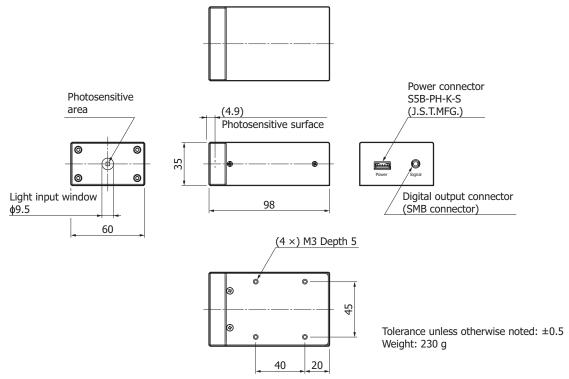


Linearity (typical example)



HAMAMATSU PHOTON IS OUR BUSINESS

# Dimensional outline (unit: mm)



KACCA0317EC

### - Accessories

- · Power cable
- · Instruction manual



### Options (sold separately)



The A10613 series is a coaxial adapter that converts the SMB coaxial connector for signal-output on the photon counting module to a BNC or SMA coaxial connector. This adapter allows connecting a BNC or SMA cable to the photon counting module.

A10613-01 (SMB-BNC)

A10613-02 (SMB-SMA)

### Precautions

- · For cleaning the product, wipe using a clean, soft, dry cloth. Do not use organic solvents such as thinner and acetone.
- · Do not cover the unit with a dark cloth or something similar while the product is running. Covering the product can cause the internal temperature to rise and prevent it from operating normally.

### Related information

http://www.hamamatsu.com/sp/ssd/doc\_en.html

- Precautions
- · Disclaimer

Information described in this material is current as of September 2022.

Product specifications are subject to change without prior notice due to improvements or other reasons. This document has been carefully prepared and the information contained is believed to be accurate. In rare cases, however, there may be inaccuracies such as text errors. Before using these products, always contact us for the delivery specification sheet to check the latest specifications.

The product warranty is valid for one year after delivery and is limited to product repair or replacement for defects discovered and reported to us within that one year period. However, even if within the warranty period we accept absolutely no liability for any loss caused by natural disasters or improper product use. Copying or reprinting the contents described in this material in whole or in part is prohibited without our prior permission.



### www.hamamatsu.com

#### HAMAMATSU PHOTONICS K.K., Solid State Division

1126-1 Ichino-cho, Higashi-ku, Hamamatsu City, 435-8558 Japan, Telephone: (81)53-434-3311, Fax: (81)53-434-5184

1120-1 ICHIIIO-CHO, HIgdsHirkU, HalHalHalSU CUV, 453-6350 Japari, Helphiole: (01)53-454-5311, FAX: (01)53-454-5164 U.S.A.: HAMAMATSU CRPORATION: 360 Foothill Road, Bridgewater, NJ 08807, U.S.A., Telephone: (1)908-231-21218 E-mail: usa@hamamatsu.com Germany: HAMAMATSU CRPORATION: 360 Foothill Road, Bridgewater, NJ 08807, U.S.A., Telephone: (1)908-231-21218 E-mail: usa@hamamatsu.com Germany: HAMAMATSU PHOTONICS DEUTSCHLAND GMBH: Arzbergerstr. 10, 82211 Hersching an Ammersee, Germany, Telephone: (49)8152-375-0, Fax: (49)8152-265-8 E-mail: info@hamamatsu.de France: HAMAMATSU PHOTONICS RANCE S.A.R.L: 19 Rue du Saule Trapu, Parc du Mouin de Massy, 91882 Massy Cedex, France, Telephone: (33)1 69 53 71 00, Fax: (33)1 69 53 71 00, Fax: (33)1 69 53 71 00, Fax: (34)1707-325777 E-mail: info@hamamatsu.de United Kingdowi: HAMAMATSU PHOTONICS RANCE S.A.R.L: 19 Rue du Saule Trapu, Parc du Mouin de Massy, 91882 Massy Cedex, France, Telephone: (34)16 95 371 00, Fax: (34)107-325777 E-mail: info@hamamatsu.de North Europe: HAMAMATSU PHOTONICS NORDEN AB: Torshamsgatan 35 16440 Kista, Sweden, Telephone: (46)8-509 031 00, Fax: (46)8-509 031 01 E-mail: info@hamamatsu.se Italy: HAMAMATSU PHOTONICS ITALIA S.R.L: Strada della Moia, 1 int. 6, 20044 Arese (Milano), Italy, Telephone: (39)02-93 58 17 33, Fax: (39)02-93 58 17 41 E-mail: info@hamamatsu.i Italy: HAMAMATSU PHOTONICS (CHINA) CO, LTD: : 201 Towre B, Jaming Center, 27 Dongsanhuan Beilu, Chaoyang District, Housyang District, Housyang District, Housyang District, Housyang District, Housyang Lint, 68(5)10-6586-6006, Fax: (86)10-6586-6006, Fax: (86)10-6586-60