

Home What are mini-spectrometers?

Mini-spectrometer lineup Spectrometer T heads

Technology Application examples

Technical note

e Accessories

Compact spectrometers with built-in Hamamatsu image sensor, optical element, etc.

Minispectrometers



September 2024 Selection guide

## Minispectrometers

Home mini-spectrometers?

What are

Mini-spectrometer lineup

Spectrometer heads

Application Technology examples

Technical note

Accessories



We have more than 20 different mini-spectrometers for the ultraviolet to near infrared regions.



Hama	What are	Mini-spectrometer	Spectrometer	Technology	Application	Technical note	A
Home	mini-spectrometers?	lineup	heads	Technology	examples	recrimical note	Access

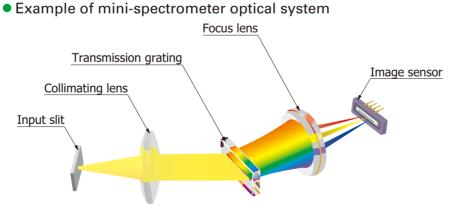
### What are mini-spectrometers?

Mini-spectrometers are small spectrometers (polychromators) with an integrated optical system, image sensor, and driver circuit. They are portable devices that make them possible to do real-time measurement on-site.



#### Applications

- · Color measurement
- · Sugar content measurement
- · Film thickness measurement
- · Plastic screening
- · Fluorescence measurement
- · Environmental analysis
- · Mobile measuring devices





Ultra-small spectrometer heads (without a driver circuit) are also available.

KACCC0256EA

Technology Application examples

Technical note Accessories

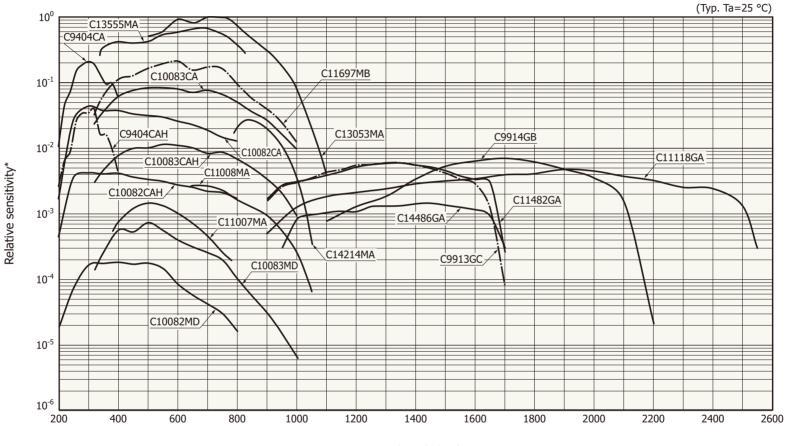
						;	Spectral r	esponse r	ange (nm	1)				
Series	Products	UV	V	/isible					Near i	nfrared				
		200	400	600	800	1000	1200	1400	1600	1800	2000	2200	2400	2600
For ultraviolet range	High sensitivityC10082CAHigh resolutionC10082CAHWide dynamic rangeC10082MD		200 t	o 800										
	High sensitivity         C9404CA         High resolution         C9404CAH		200	to 400										
For visible	High sensitivityC10083CAHigh resolutionC10083CAHWide dynamic rangeC10083MDHigh sensitivityC11697MB			320 to 1	000									
range	High sensitivity C13555MA		3	40 to 830										
	Wide dynamic range C11007MA		34	0 to 780										
For visible to near infrared	High near IR sensitivity       C9405CC       High sensitivity       C13053MA			5	00 to 110	0								
range	Wide dynamic range C11008MA				640 to 1	050								
	Non-cooled type         C11482GA         Cooled type         C9913GC						900 t	o 1700						
For near	Cooled type C9914GB								1100 to 2	200				
infrared range	Cooled type C11118GA								900	to 2550				
	Compact type C14486GA						950	to 1700						
For Raman spectroscopy	High resolution C14214MA					7	'90 to 105	0						

Note: See P.12 for details on spectrometer heads.

Spectrometer heads Technology Application examples

Technical note Accessories

#### **Spectral response**



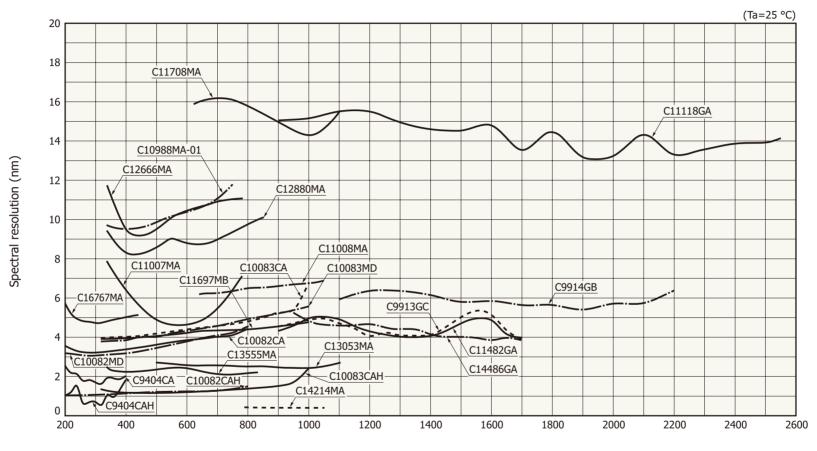
Wavelength (nm)

 $^{*}$  A/D count when constant light level enters optical fiber (Fiber core diameter: 600  $\mu m,$  assuming no attenuation in optical fiber)

KACCB0137EP

Mini-spectrometer	Home	What are	Mini-spectrometer	Spectrometer
lineup	потпе	mini-spectrometers?	lineup	heads

#### Spectral resolution vs. wavelength (typical example)



Wavelength (nm)

KACCB0139EP

Application

examples

Technical note

Accessories

Technology

Home	What are	Mini-spectrometer	Spectrometer	Technology	Application	Technical note	Accessories
Home	mini-spectrometers?	lineup	heads	recimology	examples	recimical note	Accessories

### For ultraviolet range

This type of products has sensitivity in the ultraviolet range.

			Spectral	response ran	ge (nm)	Spectral	C/N	External			
Type no.	Туре		UV	Visible	Near infrared	resolution typ.	S/N max.	power supply	Internal image sensor	Size	Photo
		20	0 40	00 600	0 800	(nm)		,		(mm)	
<u>C10082CA</u>	High sensitivity			200 to 800		4	446 : 1	+5 V	Back-thinned CCD S10420-1106-01	95 × 92 × 76	• 8 •
<u>C10082CAH</u>	High resolution			200 to 800		1	446 : 1	+5 V	Back-thinned CCD S10420-1106-01	95 × 92 × 76	
<u>C10082MD</u>	Wide dynamic range			200 to 800		4	4390 : 1	Not required (USB bus power only)	CMOS linear image sensor S8378-1024Q	94 × 90 × 55	800 0 -
<u>C9404CA</u>	High sensitivity		200 to 400			2	446 : 1	+5 V	Back-thinned CCD S10420-1006-01	125.7 × 115.7 × 75	-
<u>C9404CAH</u>	High resolution		200 to 400			1	446 : 1	+5 V	Back-thinned CCD S10420-1006-01	125.7 × 115.7 × 75	-

### HomeWhat are<br/>mini-spectrometers?Mini-spectrometer<br/>lineupSpectrometer<br/>headsTechnologyApplication<br/>examplesTechnical noteAccessories

### For visible range

This type of products is suitable for measurement in the visible range.

		S	pectral r	response r	ange (nm	)	Spectral	S/N	External		0.	
Type no.	Туре	UV		Visible		nfrared	resolution typ.	max.	power supply	Internal image sensor	Size	Photo
		200	400	600	800	1000	(nm)				(mm)	
<u>C10083CA</u>	High sensitivity			320 to 1	000		5	446 : 1	+5 V	Back-thinned CCD S10420-1106-01	95 × 92 × 76	e Ec
<u>C10083CAH</u>	High resolution			320 to 1	000		1	446 : 1	+5 V	Back-thinned CCD S10420-1106-01	95 × 92 × 76	0 21
<u>C10083MD</u>	Wide dynamic range			320 to 1	000		5	4390 : 1	Not required (USB bus power only)	CMOS linear image sensor S8378-1024Q	94 × 90 × 55	40 10
<u>C11697MB</u>	High sensitivity			320 to 1	000		5	260 : 1	Not required (USB bus power only)	High-sensitivity CMOS linear image sensor S11639	94 × 90 × 55	200 0
<u>C13555MA</u>	High sensitivity			340 to 830			2.3	230 : 1	Not required (USB bus power only)	High-sensitivity CMOS linear image sensor	80 × 60 × 12	
<u>C11007MA</u>	Wide dynamic range		34	40 to 780			6	4390 : 1	Not required (USB bus power only)	CMOS linear image sensor S8378-256N	55 × 100 × 48	4.

### For visible to near infrared range

This type of products has a wide spectral response range.

Type no.	Туре	UV		al respo isible	nse range Nea	(nm) r infrar	ed	Spectral resolution typ.	S/N max.	External power	Internal image sensor	Size	Photo
		200	400	600	800	1000	1200	(nm)		supply		(mm)	
<u>C9405CC</u>	High near IR sensitivity			5	00 to 1100			4	446 : 1	+5 V	Back-thinned CCD S16010-1006	125.7 × 115.7 × 75	• • • •
<u>C13053MA</u>	High sensitivity			5	00 to 1100			2.5	230 : 1	Not required (USB bus power only)	High-sensitivity CMOS linear image sensor	80 × 60 × 12	
<u>C11008MA</u>	Wide dynamic range				640 to 10	50		6.5	4390 : 1	Not required (USB bus power only)	CMOS linear image sensor	55 × 100 × 48	

### For near infrared range

This type of products has sensitivity in the near infrared range.

Type no.	Type no. Type	Spectral response range (nm) Near infrared	Spectral resolution	S/N max.	External power	Internal image sensor	Size	Photo
		800 1000 1200 1400 1600 1800 2000 2200 2400 2600	typ. (nm)		supply		(mm)	
<u>C11482GA</u>	Non-cooled type	900 to 1700	5	7700 : 1	Not required (USB bus power only)	InGaAs linear image sensor G9204-512DA	38.5 × 106 × 86	
<u>C9913GC</u>	Cooled type	900 to 1700	5	6100 : 1	+5 V, +12 V	InGaAs linear image sensor G9204-512SA	142 × 218 × 82	
<u>C9914GB</u>	Cooled type	1100 to 2200	6	6100 : 1	+5 V, +12 V	InGaAs linear image sensor	142 × 218 × 82	
<u>C11118GA</u>	Cooled type	900 to 2550	15	7700 : 1	+5 V, +12 V	InGaAs linear image sensor G9208-256WB-02	142 × 218 × 82	
<u>C14486GA</u>	Compact type	950 to 1700	5	6900 : 1	Not required (USB bus power only)	InGaAs linear image sensor	80 × 60 × 12	

Home	What are	Mini-spectrometer	Spectrometer	Technology	Application	Technical note	Accessories
потпе	mini-spectrometers?	lineup	heads	recimology	examples	recificatiole	Accessories

### For Raman spectroscopy

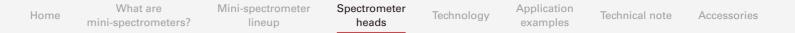
These mini-spectrometers are a high resolution type suitable for Raman spectroscopy.

Type no.	Туре	Spectral response ran UV Visible	ge (nm) Near infrared	Spectral resolution	S/N max.	External power supply	Internal image sensor	Size	Photo
		200 400 600	800 1000	typ. (nm)		supply		(mm)	
<u>C14214MA</u>	High resolution		790 to 1050	0.4	230 : 1	Not required (USB bus power only)	High-sensitivity CMOS linear image sensor	100 × 60 × 12	

### **Spectrometer heads**

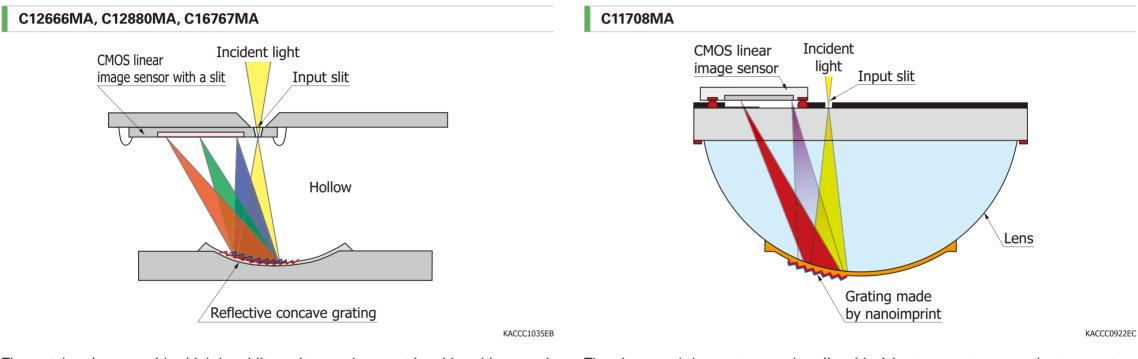
The small spectrometer heads (without a driver circuit) have a built-in optical system and image sensor.

			Spectral	response ra	nge (nm)		Spectral	C (N)			
Type no.	Туре	UV		Visible	Near inf	rared	resolution typ.	S/N max.	Internal image sensor	Size	Photo
		200	400	600	800	1000	(nm)			(mm)	
<u>C16767MA</u>	For ultraviolet range	190 t	o 440				5.5	293 : 1	High sensitivity CMOS linear image sensor	20.1 × 12.5 × 10.1	
<u>C12666MA</u>	Wide dynamic range		3	40 to 780			12	5300 : 1	CMOS linear image sensor	20.1 × 12.5 × 10.1	21
<u>C12880MA</u>	High sensitivity			340 to 850			12	291 : 1	High sensitivity CMOS linear image sensor	20.1 × 12.5 × 10.1	II.
<u>C11708MA</u>	For near IR				640 to 1050	)	15	5300 : 1	CMOS linear image sensor	27.6 × 16.8 × 13	
<u>C11009MA</u>	Wide dynamic range		3	40 to 780			6	5600 : 1	CMOS linear image sensor S8378-256N	28 × 28 × 28	
<u>C11010MA</u>	Wide dynamic range				640 to 1050	)	6.5	5600 : 1	CMOS linear image sensor	35 × 28 × 20	



### **Optical system in the compact spectrometer heads**

In the C12666MA, C12880MA, and C16767MA, we use a CMOS image sensor with a slit integrated by etching, and a reflective concave grating made by nanoimprint.



The metal package provides high humidity resistance. Low cost is achieved because it is a hollow type.

The glass used does not expand easily with rising temperatures, so the temperature dependency of the wavelength is extremely small.

Home

Mini-spectrometer lineup

Spectrometer Technology heads

Application Technical note examples

Accessories



MEMS.

In mini-spectrometers, we use MOEMS (micro-opto-electro-mechanical-systems) technology, combining an image sensor / optical system and

### **MOEMS technology**

#### **Optical system** MEMS **Image sensor** · Uses one of Hamamatsu image sensor lineup to · Optical design suitable for spectrometers support various wavelengths · Optical simulation · Available with custom design ▲ Grating that uses nanoimprint ▲ High-sensitivity CMOS ▲ CCD image sensor linear image sensor ▲TE-cooled InGaAs ▲ IR-enhanced CMOS ▲ Image sensor with a through-hole slit linear image sensor linear image sensor (+

#### Software


Supports various communication interfaces (e.g., USB)





#### Circuit

· Unique driver circuit · Evaluation circuit available for spectrometer heads



#### Accessories

spectrometer

KACCC0601EB

Near infrared light

### Mini-spectrometer **Application examples**

Mini-spectrometers can be incorporated into a variety of devices and are used in a wide range of applications.

Color measurement (e.g., LED light source)



KACCC0796EA

KACCC0599EC

A mini-spectrometer is used to perform spectral measurement and inspect LEDs or the like.

LCD display

The emission spectrum of LCDs is monitored with a

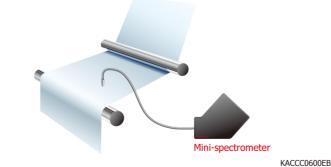
**Display color measurement** 

Mini-spectrometer

micro-spectrometer.

Absorbance is used in applications such as handy brix meters, which measure sugar content.







KACCC0798EB

White light interferometry is used to measure the spectrum peak count, film refractive index, and film thickness from the light incident angle.

Mini-spectrometers are used in environmental analysis of water, soil, and the like.



KACCC0797EA

Plastic screening is performed by using the fact that when near infrared light is directed at plastic, the wavelengths that are absorbed varies depending on the material.

Air nozzle

#### **Environmental analysis**

**Plastic screening** 



# For mini-spectrometers Accessories

We offer accessories for mini-spectrometers (sold separately).

#### Input optical fibers A16962 series, A16963 series

UV/visible optical fiber (UV resistant) and visible/NIR optical fiber are available. Note that the fiber is incorporated in the mini-spectrometers C11009MA and C11010MA.

Type no.	Product name	Core diameter (µm)	Minimum bend radius (mm)	Specification
A16962-01	Ultraviolet/visible optical fiber	600	132	NA 0.00
A16962-02	(UV resistant)	800	176	NA=0.22 1.5 m in length, with SMA905D connector on each end
A16963-01	Visible/pear infrared entired fiber	600	132	Operating temperature: 0 to +60 °C Storage temperature: -10 to +70 °C
A16963-02	Visible/near infrared optical fiber	800	176	

#### External trigger coaxial cables A10670, A12763

Cable	Applicable mini-spectrometers	Length (m)
A10670	C9404CA, C9404CAH, C10082CA, C10082CAH, C10082MD, C10083CA, C10083CAH, C10083MD, C11118GA, C11697MB, C11482GA	1.5
A12763	C13555MA, C13053MA, C14486GA, C14214MA	

#### 2W xenon flash lamp modules L13651 series



These lamp modules integrate a 2 W xenon flash lamp with a power supply and trigger socket, and are designed to extract maximum performance from the lamp.

Features· Compact: 42 × 42 × 37 mm· Operates on 5 V mobile battery

· Long life:  $1 \times 10^9$  flash

Repetition rate: 1250 Hz max.
Broad spectrum: UV region to middle IR region

Mini-spectrometer FTIR engine Home Home

What is an FTIR engine?

Compact spectrometers Optical system for near infrared range

Technical note

Spectroscopic module that can be incorporated into portable analytical instruments **FTIR engine (FT-NIR spectrometer)** 



What is an FTIR engine?

Optical system Compact spectrometers for near infrared range

Technical note

### What is an FTIR engine?

Compact FT-NIR spectroscopic module that can be incorporated into portable analytical instruments



The Fourier transform infrared spectrometer (FTIR) engine is compact enough to carry in just one hand. A Michelson optical interferometer and control circuit are built into a palm-sized case. Spectrum and absorbance can be measured by connecting a PC via USB.

#### Features

· Compact: palm size

- $\cdot$  Optical fiber incident type
- · High S/N
- Suitable for diffusion reflection measurement and absorbance measurement
- Spectral response range: 1100 to 2500 nm
- · Real-time measurement on-site

#### Applications

- · Process analysis
- · Material inspection
- · Farm product inspection
- · Plastic screening
- · Concrete strength measurement
- · Film thickness measurement
- · Medical and health care equipment

	Spectral response range (nm)	Spectral resolution
Type no.	Near infrared	
	800 1000 1200 1400 1600 1800 2000 2200 2400 2600	(nm)
<u>C15511-01</u>	1100 to 2500	<b>5.7 typ.</b> (λ=1533 nm)

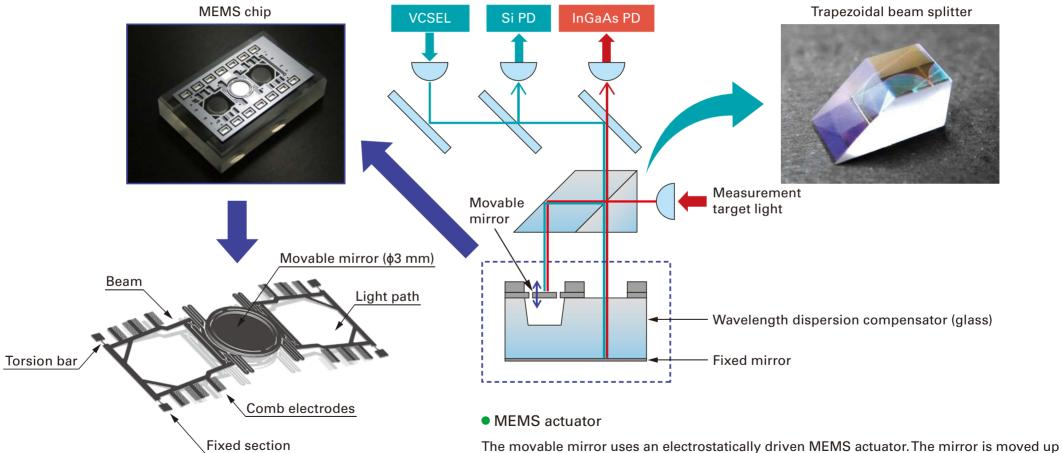
Optical system Cor

Compact spectrometers for near infrared range

### **Optical system**

The optical interferometer of the FTIR engine consists of a MEMS chip, as well as the light input section, beam splitter, fixed mirror, and photodetector.

#### **Optical system of FTIR engine**



The movable mirror uses an electrostatically driven MEMS actuator. The mirror is moved up and down in parallel by applying voltage to comb electrodes. MEMS-FPI spectrum sensor Home

What are MEMS-FPI spectrum sensors?

MEMS-FPI Compact spectrometers spectroscopic modules for near infrared range

Technical note

Ultra-compact near infrared spectrum sensors that integrate MEMS-FPI tunable filter and photosensor

# **MEMS-FPI** spectrum sensors



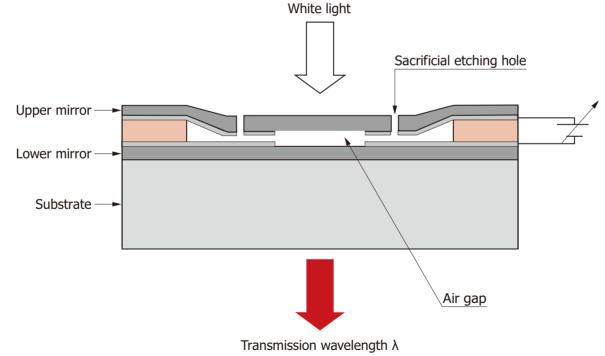
### What are MEMS-FPI spectrum sensors?

Ultra-compact near infrared spectrum sensors that integrate MEMS-FPI tunable filter and photosensor

The MEMS-FPI spectrum sensor is an ultra compact sensor, containing an InGaAs PIN photodiode and an MEMS-FPI (Fabry-Perot Interferometer) tunable filter that is capable of changing the transmission wavelength by changing the applied voltage, all in one package.

#### **MEMS-FPI** tunable filter cross section

By applying voltage between the upper mirror and lower mirror of the MEMS-FPI tunable filter, it is possible to adjust the air gap by electrostatic attractive force, and change the transmission wavelength.



KIRDC0109EB

### Lineup

We offer several types with different spectral response ranges.



#### Features

• Built-in Hamamatsu InGaAs PIN photodiode single device chip

- · Ultra-compact: TO-5 package
- · Ultra-lightweight: 1 g
- Hermetically sealed package:
   High reliability in high humidity
   environment
- · Built-in thermistor
- Built-in band-pass filter for cutting off wavelengths outside the spectral response range

#### Applications

- · Moisture detection
- · Food inspection
- $\cdot$  Farm product inspection
- · Plastic screening
- $\cdot$ Textile identification
- Installation into mobile measuring devices

Type no.	Spectral response range (nm)	Spectral resolution (full width at half maximum)	Dark current max.	Photosensitive	
	Near infrared	max.		area	
	800 1000 1200 1400 1600 1800 2000 2200	(nm)	(nA)	(mm)	
<u>C14272</u>	1350 to 1650	18	10	ф0.3	
<u>C13272-03</u>	1550 to 1850	20	100	φ0.3	
<u>C14273</u>	1750 to 2150	22	150	φ0.3	

MEMS-FPI spectrum sensor What are MEMS-FPI spectrum sensors?

Home

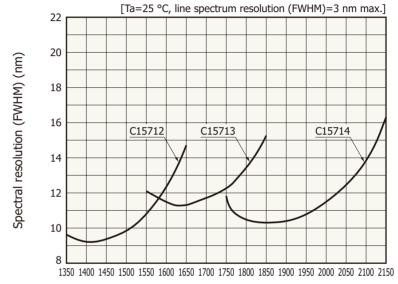
Compact spectrometers Technical note

### **MEMS-FPI** spectroscopic modules

These compact modules have a built-in MEMS-FPI spectrum sensor and light source.



• Spectral resolution vs. peak transmission wavelength (typical example)



Peak transmission wavelength (nm)


KACCB0624EA

N	MEMS-FPI	Duilt in	Spectral response range (nm)	Spectral resolution	
spectroscopic		Built-in sensor	Near infrared	(full width at half maximum) max.	
	module		800 1000 1200 1400 1600 1800 2000 2200	(nm)	
	C15712	C14272	1350 to 1650	18	
	<u>C15713</u>	C13272-03	1550 to 1850	20	
	<u>C15714</u>	C14273	1750 to 2150	22	

### **Compact spectrometers for near infrared range**

We offer a wide variety of compact spectrometers for the near infrared region.

Product name	Type no.	Spectral response range (nm)	_	Spectroscopic			
		Near infrared	Features	technology	Spectral resolution	Size	Photo
		800 1000 1200 1400 1600 1800 2000 2200 2400 2600			(nm)	(mm)	
FTIR engine	<u>C15511-01</u>	1100 to 2500	High precision measurement, high wavelength accuracy	MEMS-FTIR	<b>5.7 typ.</b> (λ=1533 nm)	49 × 57 × 76	
MEMS-FPI spectroscopic module	C15712 C15713 C15714	1350 to 1650 1550 to 1850 1750 to 2150	Compact, suitable for portable devices, excellent high-volume producibility, built-in light source	Fabry-Perot	22 max. (C15714, λ=2150 nm)	74 × 32 × 16	1.O.
Mini- spectrometer	<u>C14486GA</u>	950 to 1700	High-speed measurement, high sensitivity	Grating	5.0 typ.	80 × 60 × 12	Rummun CC



- Information described in this material is current as of September 2024.
- Product specifications are subject to change without prior notice due to improvements or other reasons. Before using these products, always contact us for the delivery specification sheet to check the latest specifications.

### HAMAMATSU PHOTONICS K.K.

KACC0002E30 Sep. 2024 DN

#### HAMAMATSU PHOTONICS K.K., Solid State Division

1126-1 Ichino-cho, Chuo-ku, Hamamatsu City, 435-8558 Japan, Telephone: (81)53-434-3311, Fax: (81)53-434-5184

U.S.A.: HAMAMATSU CORPORATION: 360 Foothill Road, Bridgewater, NJ 08807, U.S.A., Telephone: (1)908-231-0960, Fax: (1)908-231-1218

Germany: HAMAMATSU PHOTONICS DEUTSCHLAND GMBH: Arzbergerstr. 10, 82211 Herrsching am Ammersee, Germany, Telephone: (49)8152-375-0, Fax: (49)8152-265-8 E-mail: info@hamamatsu.de France: HAMAMATSU PHOTONICS FRANCE S.A.R.L.: 19 Rue du Saule Trapu, Parc du Moulin de Massy, 91882 Massy Cedex, France, Telephone: (33)1 69 53 71 00, Fax: (33)1 69 53 71 10 E-mail: infos@hamamatsu.fr United Kingdom: HAMAMATSU PHOTONICS UK LIMITED: 2 Howard Court,10 Tewin Road, Welwyn Garden City, Hertfordshire, AL7 1BW, UK, Telephone: (44)1707-294888, Fax: (44)1707-325777 E-mail: info@hamamatsu.co.uk North Europe: HAMAMATSU PHOTONICS NORDEN AB: Torshamnsgatan 35, 16440 Kista, Sweden, Telephone: (46)8-509-031-00, Fax: (46)8-509-031-01 E-mail: info@hamamatsu.se Italy: HAMAMATSU PHOTONICS ITALIA S.R.L.: Strada della Moia, 1 int. 6 20044 Arese (Milano), Italy, Telephone: (39)02-93 58 17 33, Fax: (39)02-93 58 17 41 E-mail: info@hamamatsu.it China: HAMAMATSU PHOTONICS (CHINA) CO., LTD.: 1201, Tower B, Jiaming Center, 27 Dongsanhuan Beilu, Chaoyang District, 100020 Beijing, P.R. China, Telephone: (86)10-6586-6006, Fax: (86)10-6586-2866 E-mail: hpc@hamamatsu.com.cn Taiwan: HAMAMATSU PHOTONICS TAIWAN CO., LTD.: 13F-1, No.101, Section 2, Gongdao 5th Road, East Dist., Hsinchu City, 300046, Taiwan(R.O.C) Telephone: (886)3-659-0080, Fax: (886)3-659-0081 E-mail: info@hamamatsu.com.tw