

InAsSb photovoltaic detectors

P13894 series

High-speed response and high sensitivity infrared detectors (up to 10 µm band)

The P13894 series are photovoltaic type detectors that have achieved high sensitivity in the spectral range up to 10 µm band. These products are environmentally friendly infrared detectors and do not use mercury or cadmium, which are substances restricted by the RoHS Directive. They are replacements for previous products that contain these substances. The easily handled non-cooled type and the TE-cooled type capable of stable high S/N measurement are available.

Features

- High sensitivity
- High-speed response
- High shunt resistance
- Non-cooled (P13894-011MA)
- RoHS compliant (lead, mercury, cadmium free)

Applications

- Gas detection (SOx, NOx, NH3, O3, etc.)
- Radiation thermometers
- CO2 laser monitor
- Mid infrared spectroscopy
- Options (sold separately)

Heatsink for two-stage TE-cooled type	A3179-01
Temperature controller for TE-cooled type	C1103-04
Amplifier for infrared detector	C4159-01

Structure

Parameter	P13894-011MA P13894-211MA		Unit	
Window material	Ge with AR coating	Ge with AR coating	-	
Package	TO-5 TO-8		-	
Cooling	Non-cooled Two-stage TE-cooled		-	
Photosensitive area	1 × 1			
Field of view (FOV)	102	113	degrees	

Absolute maximum ratings

Parameter	Symbol	Condition	P13894-011MA	P13894-211MA	Unit
Reverse voltage	Vr		1		V
Operating temperature	Topr	No dew condensation*1	-40 to +60		°C
Storage temperature	Tstg	No dew condensation*1	-40 to	o +60	°C

*1: When there is a temperature difference between a product and the surrounding area in high humidity environments, dew condensation may occur on the product surface. Dew condensation on the product may cause deterioration in characteristics and reliability.

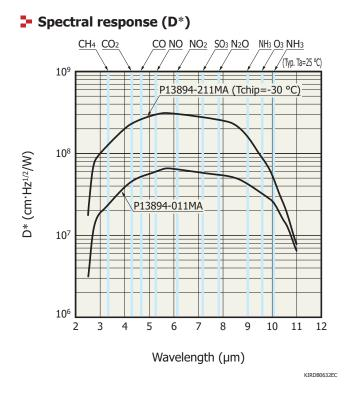
Note: Exceeding the absolute maximum ratings even momentarily may cause a drop in product quality. Always be sure to use the product within the absolute maximum ratings.

Electrical and optical characteristics (Ta=25 °C)

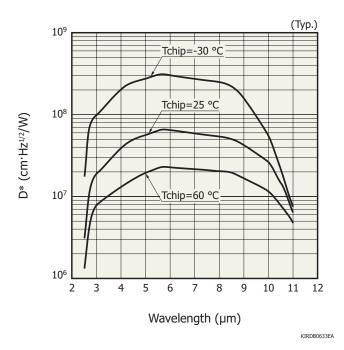
Parameter	Symbol Condition	P13894-011MA		P13894-211MA		Linit			
		Condition	Min.	Тур.	Max.	Min.	Тур.	Max.	Unit
Chip temperature	Tchip			25			-30		°C
Peak sensitivity wavelength	λр		-	5.6	-	-	5.6	-	μm
Cutoff wavelength	λc		9.7	11.0	-	8.9	10.2	-	μm
Photosensitivity	S	$\lambda = \lambda p^{*2}$	1.3	1.9	-	2.8	3.8	-	mA/W
Shunt resistance	Rsh	VR=10 mV	1.5	2.0	-	7.5	10.0	-	kΩ
Detectivity	D*	(λp, 1200, 1)	3.8×10^{7}	6.5×10^{7}	-	1.8×10^{8}	3.2×10^{8}	-	cm·Hz ^{1/2} /W
Noise equivalent power	NEP	λ=λp	-	1.5×10^{-9}	2.6 × 10 ⁻⁹	-	3.1 × 10 ⁻¹⁰	5.6 × 10 ⁻¹⁰	W/Hz ^{1/2}
Terminal capacitance	Ct	VR=0 V, f=1 MHz	-	0.6	-	-	0.6	-	pF
Rise time	tr	10 to 90%, no window, λ =1.55 µm	-	3	10	-	3	10	ns

*2: Uniform irradiation on the entire photosensitive area

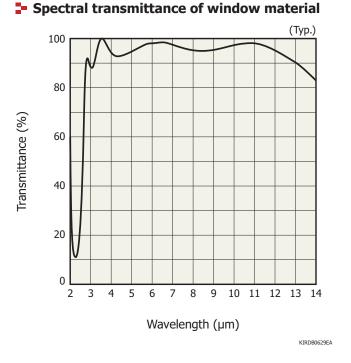
Note: Uniform irradiation must be applied to the entire photosensitive area during use.

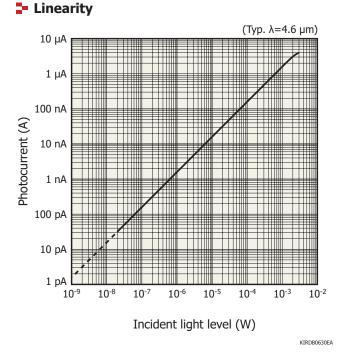


Sensitivity temperature characteristics

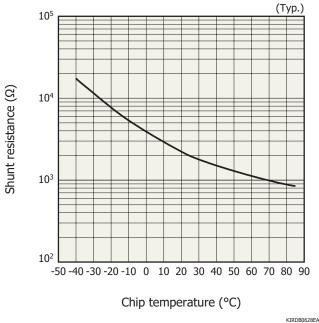








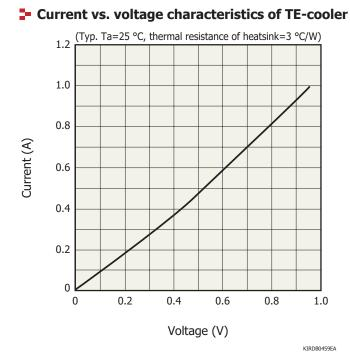
Shunt resistance vs. chip temperature

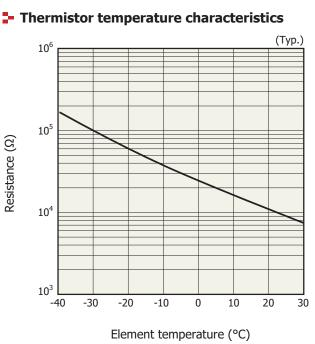


Specifications of two-stage TE-cooler (Ta=25 °C)

Parameter	Symbol	Min.	Тур.	Max.	Unit
TE-cooler allowable current	ITE max	-	-	1.0	A
TE-cooler allowable voltage	VTE max	-	-	1.2	V
Thermistor resistance	Rth	8.1	9.0	9.9	kΩ
Thermistor B constant*5	В	-	3298	-	K
Thermistor power dissipation	Pth	-	-	0.2	mW

*5: T1=25 °C, T2=-30 °C

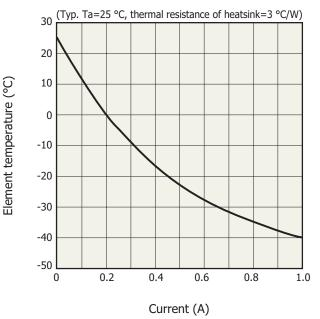




Thermistor temperature characteristics

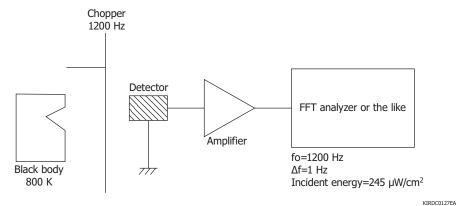
KIRDB0116EC

Cooling characteristics of TE-cooler

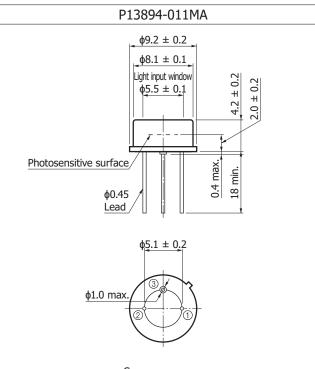


KIRDB0464EA

Block diagram for characteristic measurement

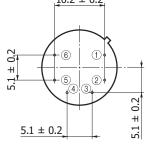


Dimensional outlines (unit: mm)





Photosensitive surface $\phi 14.0 \pm 0.2$ Light input window $\phi 10.0 \pm 0.2$ $\phi 14.0 \pm 0.2$ Light input window $\phi 10.0 \pm 0.2$ $\phi 14.0 \pm 0.2$ $\phi 14.0 \pm 0.2$ $\phi 14.0 \pm 0.2$ $\phi 14.0 \pm 0.2$ $\phi 10.0 \pm 0.2$ $\psi 10.0 \pm 0.2$ $\psi 10.0 \pm 0.2$



1 Detector (anode) 2 Detector (cathode) 3 TE-cooler (-) 4 TE-cooler (+) 5 6 Thermistor

KIRDA0258EB

KIRDA0257EB



Recommended soldering conditions

Soldering temperature: 260°C (once, within 10 s) Solder the lead more than 1mm away from the root. Note: When you set soldering conditions, check that problems do not occur in the product by testing out the conditions in advance.

Related information

www.hamamatsu.com/sp/ssd/doc_en.html

- Precautions
- Disclaimer
- Safety consideration
- · Compound opto-semiconductors (photosensors, light emitters)
- Technical note
- · Compound semiconductor photosensors

Information described in this material is current as of October 2023.

The product warranty is valid for one year after delivery and is limited to product repair or replacement for defects discovered and reported to us within that one year period. However, even if within the warranty period we accept absolutely no liability for any loss caused by natural disasters or improper product use. Copying or reprinting the contents described in this material in whole or in part is prohibited without our prior permission.



www.hamamatsu.com

HAMAMATSU PHOTONICS K.K., Solid State Division

1126-1 Ichino-cho, Higashi-ku, Hamamatsu City, 435-8558 Japan, Telephone: (81)53-434-3311, Fax: (81)53-434-5184

U.S.A.: HAMAMATSU CORPORATION: 360 Foothill Road, Bridgewater, NJ 08807, U.S.A., Telephone: (1)908-231-0960, Fax: (1)908-231-1218 Germany: HAMAMATSU PHOTONICS DEUTSCHLAND GMBH: Arzbergerstr. 10, 82211 Herrsching am Anmersee, Germany, Telephone: (49)8152-375-0, Fax: (49)8152-265-8 E-mail: info@hamamatsu.de France: HAMAMATSU PHOTONICS DEUTSCHLAND GMBH: Arzbergerstr. 10, 82211 Herrsching am Anmersee, Germany, Telephone: (49)8152-375-0, Fax: (49)8152-265-8 E-mail: info@hamamatsu.de France: HAMAMATSU PHOTONICS FAALCE: 5A.R.L.: 19 Rue du Saule Trapu, Parc du Moulin de Massy, 91882 Massy Cedex, France, Telephone: (33)1 69 53 71 00, Fax: (33)1 69 53 71 10 E-mail: info@hamamatsu.de North Europe: HAMAMATSU PHOTONICS INCE NORDEN AB: Torshamnsgatan 35, 16440 Kista, Sweden, Telephone: (46)8-509-031-00, Fax: (46)8-509-031-01 E-mail: info@hamamatsu.se Taly: HAMAMATSU PHOTONICS INCE SNOEDN AB: Torshamnsgatan 35, 16440 Kista, Sweden, Telephone: (46)8-509-031-00, Fax: (30)2-93 58 17 41 E-mail: info@hamamatsu.se Taly: HAMAMATSU PHOTONICS INCE SNOEDN AB: Torshamnsgatan 35, 16440 Kista, Sweden, Telephone: (46)8-509-031-00, Fax: (30)2-93 58 17 41 E-mail: info@hamamatsu.se

China: HAMAMATSU PHOTONICS (CHIINA) CO., LTD.: 1201, Tower B, Jiaming Center, 27 Dongsanhuan Bellu, Chaoyang District, 100020 Beijing, RR. China; Telephone: (86)10-6586-6006, Fax: (86)10-6586-2066 E-mail: hpc@hamamatsu.com.cn Taiwan: HAMAMATSU PHOTONICS TAIWAN CO., LTD.: 13F-1, No.101, Section 2, Gongdao 5th Road, East Dist., Hsinchu City, 300046, Taiwan(R.O.C) Telephone: (886)3-659-0080, Fax: (886)3-659-0081 E-mail: info@hamamatsu.com.tn

Product specifications are subject to change without prior notice due to improvements or other reasons. This document has been carefully prepared and the information contained is believed to be accurate. In rare cases, however, there may be inaccuracies such as text errors. Before using these products, always contact us for the delivery specification sheet to check the latest specifications.