

PHOTON IS OUR BUSINESS



Photosensor amplifier

C8366 series

Current-to-voltage conversion amplifier (C8366: for high-speed Si PIN photodiode C8366-01: for high-speed InGaAs PIN photodiode)

Features

- Applications
- Wide band DC to 100 MHz Typ. (-3 dB; varies depending on the photodiode used)
- Easy photodiode connection Just inserting the photodiode lead pins makes the connection. (Compatible with TO-8, TO-5 and TO-18 packages)
- Adjustable response speed Response speed can be adjusted by a trimmer potentiometer easily.
- Compact size

High-speed photometry

- ➡ Laser monitors
- Optical power meters

Absolute maximum ratings (Ta=25 °C unless otherwise noted)

Type no.	Supply voltage	Operating temperature	Storage temperature	Input current	
	Vs max	Topr ^{*1}	Tstg ^{*1}	Iin max	
	(V)	(°C)	(°C)	(mA)	
C8366 C8366-01	±18	0 to +50	-0 to +70	5	

*1: No dew condensation

When there is a temperature difference between a product and the surrounding area in high humidity environment, dew condensation may occur on the product surface. Dew condensation on the product may cause deterioration in characteristics and reliability. Note: Exceeding the absolute maximum ratings even momentarily may cause a drop in product quality. Always be sure to use the

product within the absolute maximum ratings.

Electrical and optical characteristics (Typ. Ta=25 °C, Vs=±15 V, unless otherwise noted)

Type no.	Operating supply voltage*2 Vs (V)		Current consumption* ³ Is (mA)	Conversion impedance Zt	Cutoff frequency ^{*4} fc -3 dB (MHz)	
	Min.	Max.	Max.	(V/A)	Lower	Upper
C8366 C8366-01	±15	±18	±30	1 × 10 ³	DC	100

*2: Switching power supplies are not supported. Use a series power supply (with 3 mVp-p or less ripple voltage).

Type no.	Maximum output amplitude voltage Vfs $RL=1 k\Omega$ (V)		Output offset voltage*3 Vos (mV)		Output noise voltage ^{*3} *5 Vn	Output resistance Ro	Reverse voltage for photodiode VR
	Min.	Тур.	Min.	Max.	(mVp-p)	(Ω)	(V)
C8366	+3	+3.5	-1	+1	2	50	-12
C8366-01	+3		-1	+1	5	50	-1.25

*3: When photodiode is not mounted

*4: C8366 series device

*5: Within frequency band

Connectable Hamamatsu Si PIN photodiodes (sold separately)

■ Si PIN photodiode (for C8366)

Type no.	Spectral response range λ	Peak sensitivity wavelength λp	Package	Photosensitive area -3		equency* ⁶ c dB Hz)
	(nm)	(nm)		(mm)	Lower	Upper
S3071	320 to 1060	920	TO-8	φ5.0		30
S3072	520 10 1000	920	TO-5	φ3.0	DC	40
S3399	320 to 1000	840	TO-5	φ3.0		100
S3883	520 10 1000			φ1.5		
S5821 series	320 to 1100	960		φ1.2	DC	20
S5971	320 to 1060	900	TO-18	φ1.2	-	
S5972	320 to 1000	800		φ0.8		100
S5973 series	320 10 1000	760		φ0.4		

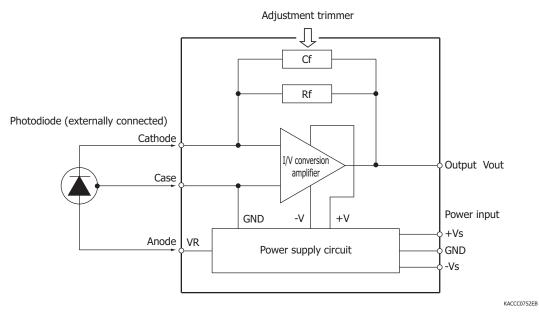
*6: Cutoff frequency when combined with the C8366

■ InGaAs PIN photodiode (for C8366-01)

Type no.	Spectral response range λ	Peak sensitivity wavelength λp	Package	Photosensitive area	f -3	Cutoff frequency*7 fc -3 dB (MHz)	
	(nm)	(nm)		(mm)	Lower	Upper	
G8376-03	000 to 1700	1550	TO-18	φ0.3	DC	100	
G8376-05	900 to 1700			φ0.5		80	
G10899-003K	500 to 1700			φ0.3		100	
G10899-005K	500 to 1700			φ0.5		80	
G12180-003A	900 to 1700			φ0.3		100	
G12180-005A				φ0.5		80	

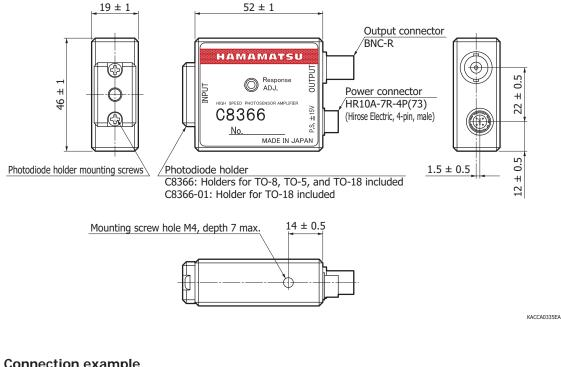
*7: Cutoff frequency when combined with the C8366-01

Block diagram






Dimensional outline (unit: mm)



Connection example



*2: Accessories



Readout device (oscilloscope, etc.) Input terminal impedance $1 M\Omega$ or more



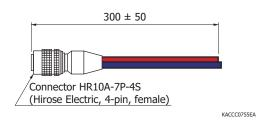
Dual power supply (±15 to ±18 V, 0.1 A or more) Be sure to use the dual power supply. Switching power supplies are not supported. Use a series power supply (with 3 mVp-p or less ripple voltage).



KACCC0754EB

Accessories (unit: mm)

- · Instruction manual
- · Photodiode holder
- C8366: One each for TO-5, TO-8 and TO-18 C8366-01: One for TO-18
- · Two photodiode holder mounting screws 5 mm M3 pan head screws
- · Power cable (AWG24 lead wires)



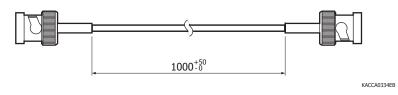
Options (sold separately, unit: mm)

BNC cable E2573

This cable can be used to extract signals from the photosensor amplifier.

Specifications

Cable specifications: 1.5D-QEV



Related information

www.hamamatsu.com/sp/ssd/doc_en.html

- Precautions
- · Disclaimer

Information described in this material is current as of July 2024.

Product specifications are subject to change without prior notice due to improvements or other reasons. This document has been carefully prepared and the information contained is believed to be accurate. In rare cases, however, there may be inaccuracies such as text errors. Before using these products, always contact us for the delivery specification sheet to check the latest specifications.

The product warranty is valid for one year after delivery and is limited to product repair or replacement for defects discovered and reported to us within that one year period. However, even if within the warranty period we accept absolutely no liability for any loss caused by natural disasters or improper product use. Copying or reprinting the contents described in this material in whole or in part is prohibited without our prior permission.

www.hamamatsu.com

HAMAMATSU PHOTONICS K.K., Solid State Division

1126-1 Ichino-cho, Chuo-ku, Hamamatsu City, 435-8558 Japan, Telephone: (81)53-434-3311, Fax: (81)53-434-5184

U.S.A.: HANAMATSU CROPORATION: 360 Foothill Road, Bridgewater, NJ 08807, U.S.A., Telephone: (1)908-231-0960, Fax: (1)908-231-1218 Germany: HANAMATSU PHOTONICS DEUTSCHLAND GMBH: Arzbergerstr. 10, 82211 Hersching an Ammersee, Germany, Telephone: (4)9(8152-375-0, Fax: (4)9(8152-265-8 E-mail: info@hamamatsu.de France: HANAMATSU PHOTONICS FARACE S.A.R.L.: 19 Rue du Saule Trapu, Parc du Moulin de Massy, 91882 Massy Cedex, France, Telephone: (3)9(8-537-10, Fax: (3)1.69 537 1.0 1 DE-mail: info@hamamatsu.de France: HANAMATSU PHOTONICS FARACE S.A.R.L.: 19 Rue du Saule Trapu, Parc du Moulin de Massy, 91882 Massy Cedex, France, Telephone: (3)107-29488, Fax: (3)1.69 537 1.0 1 DE-mail: info@hamamatsu.de North Europe: HAMAMATSU PHOTONICS NK UNTED: 2 Howard Court,10 Tewin Road, Welwyn Garden City, Hertfordshire, ALZ 18W, UK, Telephone: (4)107-294888, Fax: (4)1707-325777 E-mail: info@hamamatsu.de North Europe: HAMAMATSU PHOTONICS INCIS NORDEN AB: Torshamnsgatan 35, 16440 Kista, Sweden, Telephone: (4)100-293 581 7 41 E-mail: info@hamamatsu.de Lay: HAMAMATSU PHOTONICS ITALIA S.R.L: Strada della Moia, 1 inf. 6 20044 Arese (Milano), Italy, Telephone: (3)102-39 58 17 41 E-mail: info@hamamatsu.dt

China: HAMAMATSU PHOTONICS (CHINA) CO., LTD.: 1201, Tower B, Jiaming Center, 27 Dongsanhuan Bellu, Chaoyang District, 100020 Beijing, RR. China, Telephone: (86)10-6586-6006, Fax: (86)10-6586-2066 E-mail: hpc@hamamatsu.com.cn Taiwan: HAMAMATSU PHOTONICS TAIWAN CO., LTD.: 13F-1, No.101, Section 2, Gongdao 5th Road, East Dist., Hsinchu City, 300046, Taiwan(R.O.C) Telephone: (886)3-659-0080, Fax: (886)3-659-0081 E-mail: info@hamamatsu.com.tn